



### **Design Concepts**

Eaton's Carter product line includes Model 60559 Pressure Loss Compensator and a full range of venturis available with a variety of inlet and outlet sizes. Model 60559 4-inch Pressure Loss Compensator is uniquely designed with features not available in other compensators or venturis. Simplicity of operation, low pressure loss, available compensation and compact design make the Model 60559 Pressure Loss Compensator ideally suited for all refueling vehicle applications.

Eaton's Carter line of traditional venturis includes Models 64086 3-inch, 64085 4-inch, 64088 4x3-inch and Model 64193 6-inch line sizes. All venturis are available with either victaulic or TTMA flanged inlet and outlet mountings and optional pitot tube.

#### **Features**

#### Model 60559 Pressure Compensator

- Compact for easy installation between standard flanges

   less than two inches of exposed length. Shorter overall installed length.
- · High pressure compensation
- Extremely low line pressure loss from compensator inlet to outlet
- Only one needle valve for easy adjustment
- Adjustment screw is protected by screw-on cap with lock wire capability
- Mates either ANSI or TTMA flanges for ease of installation

#### Models 64085 and 64086 Venturis

- · Victaulic inlet and outlet
- 3-inch and 4-inch line sizes available
- Low pressure loss across units
- · High pressure compensation
- One adjustment needle valve standard, two available

#### Performance Characteristics

#### Model 60559 Pressure Compensator

- Compensation adjustable over 10 to 27 psi (.689 to 1.862 bar) at 600 gpm (2,271 l/min) flow rate
- Pressure loss less than 1.2 psi (.083 bar) at 600 gpm (2,271 l/min) flow rate
- Maximum flow capability over 1000 gpm (3,785 l/min)

#### Venturis

- Compensation adjustable:
  - Model 64086 3-inch up to 35 psi (2.413 bar) at 300 gpm (1,135 l/min)
  - Model 64085 4-inch up to 45 psi (3.103 bar) at 600 gpm (2,271 l/min)
  - Model 64088 4x3-inch up to 50 psi (3.447 bar) at 400 gpm (1,514 l/min)
  - Model 64193 6-inch up to 43 psi (3.965 bar) at 1000 gpm (3,785 l/min)

Pressure Loss:

Model 64086 3-inch — 4.6 psi (.317 bar) at 300 gpm (1,135 l/min)

Model 64085 4-inch — 22 psi (1.517 bar) at 600 gpm (2,271 l/min)

Model 64088 4x3-inch — 12 psi (.827 bar) at 400 gpm (1,514 l/min)

Model 64193 6-inch — 7 psi (.483 bar) at 1000 gpm (3,785 l/min)



Model 64085 Venturi



Model 64086 Venturi



Model 64088 Venturi

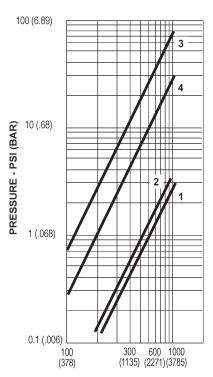


Model 64193 Venturi

#### **Installation Note**

To meet the performance shown in this bulletin, allow a minimum length of straight pipe on the inlet and outlet equal to 3.5 times the pipe diameter. Allow more straight piping if installed before or after elbows or tees. Anything less will result in poorer performance.

# Pressure Compensation and Line Pressure Drop

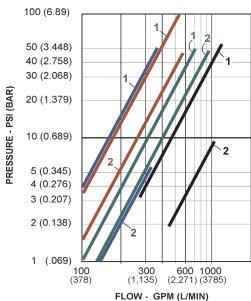


FLOW - GPM (L/MIN)

#### Model 60559

- 1. Pressure drop for min compensation
- 2. Pressure drop for max compensation
- 3. Min compensation
- 4. Max compensation

# Pressure Compensation and Line Pressure Drop



#### Model 64085

- 1. Pressure compensation
  - 2. Pressure drop

#### Model 64086

- 1. Pressure compensation
- Pressure drop

#### Model 64088

- 1. Pressure compensation
  - 2. Pressure drop

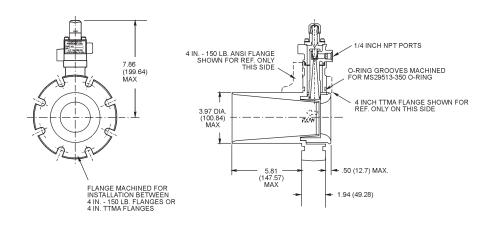
#### Model 64193

- 1. Pressure compensation
- 2. Pressure drop

# **Envelope Dimensions**

Dimensions shown in inches (millimeters)

#### Model 60559



3 INCH VICTAULIC

#### Model 64086

# 4.75 1/4 INCH NPT (120.65) Model 64085 4 INCH VICTAULIC

1.5 (38.10)

1/4 INCH NPT

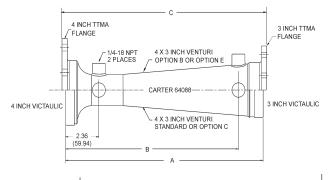
CARTER 64086

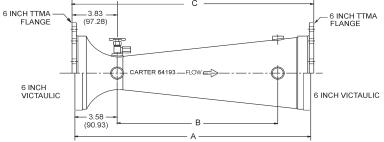
# **DIM 64085 64086 64088 64193 Δ** 14.00 9.75 14.00 20.00

| Α | 14.00   | 9.75     | 14.00    | 20.00    |
|---|---------|----------|----------|----------|
|   | (355.6) | (247.65) | (355.6)  | (508.0)  |
| В | 12.00   |          | 12.25    | 13.62    |
|   | (304.8) |          | (311.15) | (345.95) |
| С |         |          | 14.50    | 20.50    |
|   |         |          | (368.3)  | (520.7)  |

# Model 64088







## Ordering Data

Available options may be added to the basic part numbers when desired.

#### Model 60559

4-inch pressure loss compensator

| Option | Description                        |
|--------|------------------------------------|
| С      | 3/8-inch NPT pressure pickup port  |
| D      | 3/8-inch BSPP pressure pickup port |
| Е      | AND10050-6 pressure pickup port    |

#### Model 64085

#### 4-inch Venturi

Basic model includes 1.50 inch throat diameter and one compensated pressure adjustment valve. Victaulic mounting ends.

# Option Description A Adds second compensated pressure adjustment valve B Replaces victaulic ends with TTMA flanged ends C Replaces 1.50 inch throat with 1.62 inch throat diameter. One compensated pressure adjustment valve, victaulic ends. D Adds pitot tube with one compensated pressure adjustment valve

Replaces 1.50 inch throat with 1.62 inch throat diameter. One compensated pressure adjustment valve.

Replaces victaulic ends with TTMA flanged ends.

#### Model 64086

#### 3-inch Venturi

Basic model includes 1.20 inch throat diameter and one compensated pressure adjustment valve. Victaulic mounting ends.

| Option | Description |
|--------|-------------|

Ε

| Α | Adds second compensated pressure adjustment valve              |
|---|--|
| В | Replaces victaulic ends with TTMA flanged ends                 |
| D | Adds pitot tube with one compensated pressure adjustment valve |

#### Model 64088 4x3-inch Venturi

Basic unit includes 1.25 inch throat diameter and one compensated pressure adjustment valve. Victaulic mounting ends.

#### **Option Description**

| Α | Adds second compensated pressure adjustment valve  |
|---|--|
| В | Replaces victaulic ends with TTMA flanged ends   |
| С | Replaces 1.25 inch throat with 1.38 inch throat diameter. One compensated pressure adjustment valve, victaulic ends.                                 |
| D | Adds pitot tube with one compensated pressure adjustment valve   |
| Е | Replaces 1.25 inch throat with 1.38 inch throat diameter. One compensated pressure adjustment valve. Replaces victaulic ends with TTMA flanged ends. |

#### Model 64193 6 inch Venturi

Basic model includes 2.30 inch throat diameter and one compensated pressure adjustment valve. Victaulic mounting ends.

#### Option Description

| А | Adds second compensated pressure adjustment valve              |
|---|--|
| В | Replaces victaulic ends with TTMA flanged ends                 |
|   | Adds pitot tube with one compensated pressure adjustment valve |

Aerospace Group Fluid & Electrical Distribution Division 9650 Jeronimo Road Phone: (949) 452 9500 Fax: (949) 452 9500 Fax: (949) 452 9992 E-mail: groundfueling@eaton.com

